SRI LANKA EXPORT DEVELOPMENT BOARD



Market & Country brief on Australia

PREPARED BY

MARKET DEVELOPMENT
DIVISION-EDB

May 2018

Contents

- 1. Trade between Sri Lanka & Australia
- 2. Bilateral Trade between Sri Lanka and Australia (2013-2017)
- 3. Sri Lanka's Major Export Products to Australia (2013-2017)
- 4. Sri Lanka's Major Import Products from Australia (2013-2017)
- 5. Sri Lanka's Leading Exporters to Australia-2017
- 6. Potential Products to be Exported from Sri Lanka
- 7. Facts about Australia

1. Trade between Sri Lanka & Australia

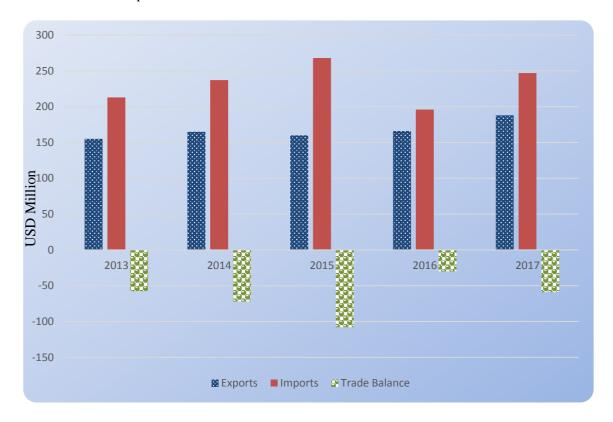
Australia is the 16th export destination for Sri Lanka. Total export value from Sri Lanka to Australia was USD 188 Mn in 2017 and total imports from Australia to Sri Lanka for the same period were USD 247 Mn. Sri Lanka's exports have increased from USD 155 Mn to US\$ 188 Mn with reference to the 2013 & 2017.

Sri Lanka's main export products to Australia in 2017 were Apparel & Textiles, Tea, Coconut & Coconut based Products, Rubber & Rubber Based Products, Engineering Products, Non-metallic Mineral Products, Food, Feed & Beverages, Footwear and Wood & Wooden Products. The main import products from Australia were Food, Feed & Beverages, Engineering Products, Paper & Paper Products, and Chemicals & Plastic Products.

Bilateral Trade between Sri Lanka and Australia (2013-2017), Value in USD Mn

Year	Export To Australia	Import from Australia	Trade balance
2013	155	213	-58
2014	165	237	-72
2015	160	268	-108
2016	166	196	-30
2017	188	247	-59

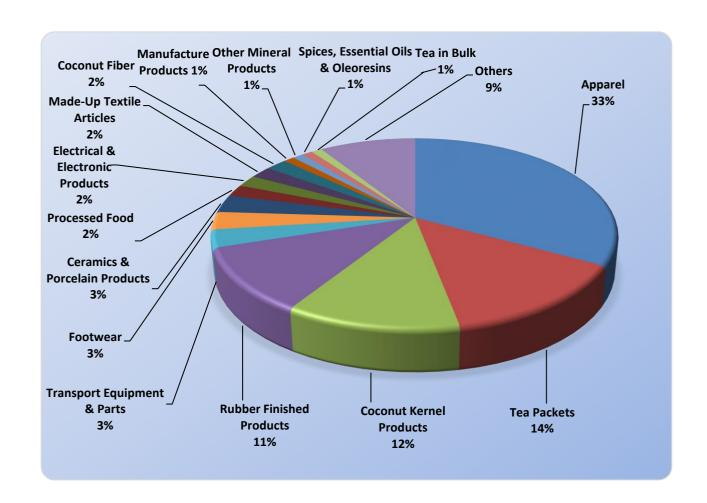
Source: Trade map



2. Sri Lanka's Major Export Products to Australia (2013-2017), Value in USD Mn

S. Code	Product Description	2013	2014	2015	2016	2017	% to total export value 2017
S.0702	Apparel	33	35	45	50	62	33
S.0101	Tea Packets	30	30	21	22	26	14
S.0301	Coconut Kernel Products	6	14	17	18	23	12
S.0203	Rubber Finished Products	21	20	17	20	21	11
S.1602	Transport Equipment & Parts	7	4	5	4	6	3
S.17	Footwear	12	12	9	9	5	3
S.1403	Ceramics & Porcelain Products	6	6	5	5	5	3
S.0803	Processed Food	3	3	3	4	4	2
S.1601	Electrical & Electronic Products	4	4	3	3	4	2
S.0703	Made-Up Textile Articles	4	4	4	4	4	2
S.0302	Coconut Fiber	3	3	3	3	4	2
S.1999	Other of Other Manufactures	2	3	2	2	2	1
S.1404	Other Mineral Products	3	4	3	2	2	1
S.0401	Spices, Essential Oils & Oleoresins	2	2	2	2	2	1
S.0103	Tea in Bulk	2	2	2	2	2	1
	Others					16	9

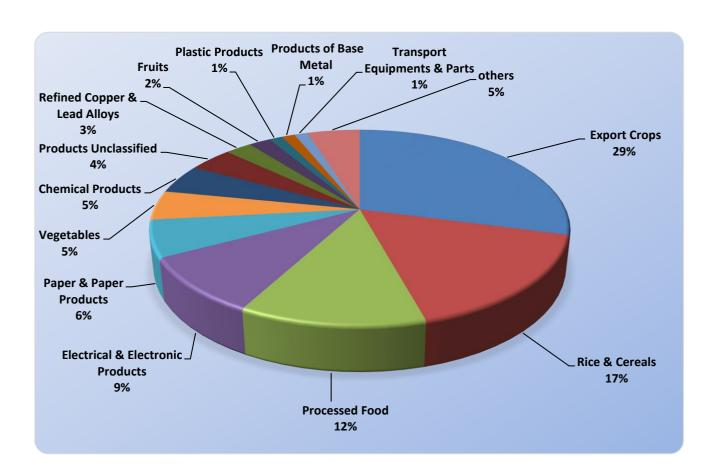
Source: Sri Lanka Customs



3. Sri Lanka's Major Import Products from Australia (2013-2017), Value in USD Mn

S. Code	Product Description	2013	2014	2015	2016	2017	% to total Import 2017
S.0405	Export Crops	64	69	80	37	72	29
S.0804	Rice & Cereals		13	35	23	41	17
S.0803	Processed Food	68	74	58	49	30	12
S.1601	Electrical & Electronic Products	7	8	9	14	23	9
S.1203	Paper & Paper Products	10	15	14	17	15	6
S.0402	Vegetables	20	18	20	12	12	5
S.1301	Chemical Products	7	8	10	10	12	5
S.95	Products Unclassified	5	0	10	2	10	4
S.1504	Refined Copper & Lead Alloys		1	4	5	6	3
S.0403	Fruits	3	2	4	4	5	2
S.1302	Plastic Products	3	3	3	3	3	1
S.1599	Products of Base Metal	3	2	2	2	3	1
S.1602	Transport Equipment & Parts	1		1	2	3	1
	Others					12	5

Source: Sri Lanka Customs



4. Sri Lanka's Leading Exporters to Australia-2017

Company	Products
Dilmah Ceylon Tea Company Plc	Tea Packets, Processed Food, Jewelry Boxes, Cloth Hangers and Handicraft, Printed Books & Printed Matter
Mas Active Trading Pvt. Ltd	Apparel
Mas Active Trading Pvt. Ltd	Apparel, Other Manufactures
A T G Lanka Pvt. Ltd	Apparel, Envelopes, Letter Cards, Post Cards, Cartons, Boxes & Bags, Made-Up Textile Articles
Sanmik Food Pvt. Ltd	Coconut Oil, Liquid Coconut Milk, Coconut Cream, Desiccated Coconut, Confectionary & Bakery Products, Coconut Milk Powder
Hambantota Trading Co Pvt. Ltd	Footwear, Apparel, Toys Games & Sport Requisites, Made- Up Textile Articles, Travel Goods
Magi Enterprises Lanka Pvt. Ltd	Apparel, Buttons, Studs, Fasteners & Similar Products
Camso Loadstar Pvt. Ltd	Pneumatic & Retreated Rubber Tyres & Tubes, Gaskets, Washers, Seals etc. of Hard Rubber, Motor Vehicles & Parts
Elegant Knitting Pvt. Ltd	Apparel, Made-Up Textile Articles,
Autogroup International Pvt. Ltd	Motor Vehicles & Parts, , Glass & Glassware, Air-Condition Machines,

Source: Sri Lanka Customs

5. Potential Products to Export from Sri Lanka

- Women's suits, not knit
- T-shirts
- Women's suits
- Men's suits, not knit
- Men's shirts, not knit
- Women's undergarments
- Sweaters, pullovers, sweatshirts,
- Brassieres and parts thereof, not knit
- Women's shirts, not knit
- New pneumatic tires, of rubber
- Food preparations not elsewhere specified
- Babies' garments and clothing accessories
- Coconuts, Brazil nuts and cashew nuts
- Men's undergarments
- Articles of apparel of rubber
- Diamonds
- Other articles of rubber
- Active wear
- Fruit, nuts and edible plants preserved with sugar
- Tea
- Men's suits
- Men's shirts
- Cigarettes
- Insulated wire; optical fiber cables

6. Facts about Australia

Australia – Map



GEOGRAPHIC LOCATION

The geography of Australia encompasses a wide variety of biogeographic regions being the world's smallest continent but the sixth-largest country in the world. The population of Australia is concentrated along the eastern and southeastern coasts. The geography of the country is extremely diverse, ranging from the snow-capped mountains of the Australian Alps and Tasmania to large deserts, tropical and temperate forests.

Total Area: total: 7.692 million km²

Climate: temperate; hot, dry summers with mild, wet winters; harsher in interior

DEMOPGRAPHY

Population: 23,232,413

Population growth rate: 1.03%

ECONOMY

Australia is the 25th largest export economy in the world and the 53rd most complex economy according to the Economic Complexity Index (ECI). In 2017, Australia exported USD 224.5B and imported USD 215.4B, resulting in a positive trade balance of USD 9.1B. In 2017 the GDP of Australia was USD 1.24T and its GDP per capita was USD 50k.

GDP - per capita (PPP) : USD 54688.45 (2016 est.)

USD 51,359 (2015 est.) USD 61,362 (2014 est.)

Exports : USD Billion 224.5 (2017 est.)

Exports – commodities: Ores, slag and ash, Mineral fuels, Natural or cultured pearls,

Meat and edible meat offal, Cereals, Electrical machinery,

Beverages, spirits and vinegar

Exports – partners: China, Japan, United State of America, United Kingdom,

India, New Zealand

Imports : USD 215.4 Billion (2017)

Imports – commodities: Machinery, Vehicles other than railway, Mineral fuels,

Pharmaceutical products, Articles of iron or steel

Imports - partners: China, United State of America, Japan, Thailand, Germany,

New Zealand

Trade and Investment Framework Arrangement between Sri Lanka and Australia

Trade & Investment Framework Arrangement (TIFA) between Sri Lanka and Australia has been signed on 24th November 2017 with the purpose of promoting and deepening the bilateral economic relations on the basis of mutual benefit and desiring to foster an open & transparent environment for international trade and investment.

Bilateral & Multilateral Trade Agreements between Australia and Other Countries

- Korea–Australia Free Trade Agreement
- Japan–Australia Economic Partnership Agreement
- China–Australia Free Trade Agreement
- Trans-Pacific Partnership Agreement
- India Comprehensive Economic Cooperation Agreement
- ASEAN–Australia–New Zealand Free Trade Agreement (AANZFTA)